CARDEV[®]

ATU Automatic Coolant Top Up Unit

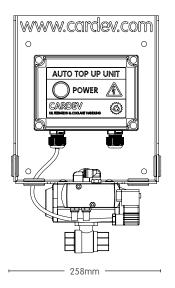
4 110V 230V

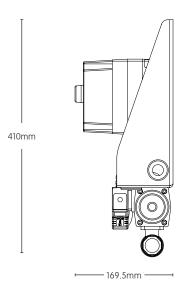
- Automatically maintains correct fluid level
- Fail safe valve
- Self-monitoring
- Universal installation
- Low maintenance

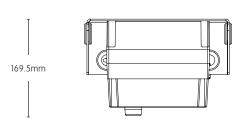




Dimensions







Results

- Reduced machine downtime
- Reduced coolant consumption
- Health and Safety benefits
 no manual top up
- Increased productivity and profitability

Features

- Delivers maximum benefit when used in conjunction with CARDEV coolant mixing equipment
- Unattended operation
- Flexible installation to suit any machine
- Compact design



Recommended Installation	Services Required	Noise Level (dB)	Dimensions (mm)			Weight (kg)	Connections	
			Н	W	L	(Kg)	Inlet	Outlet
Installed to tank, sump or reservoir and fluid source for automated level control.	230V single phase supply within 2m. Compressed air regulated at 5-7 Bar	69	410	258	169.5	6	34" BSP 'G' (f)	¾" BSP 'G' (f)



ETL Fluid Experts Ltd

Grimbald Crag Road, Knaresborough North Yorkshire, HG5 8PY

T +44 (0)1423 522911 E sales@etlfe.com

www.etlfluidexperts.com